

Application – Firearms Certificate for LEOSA

For qualified retired law enforcement officers who meet the requirements of RCW 36.28A.090 & 18USC926C

Instructions are provided on pages 2-6. Initial Application Renewal Application ☐ Qualification at WSCJTC Range **Preferred Qualification Date:** ☐ Qualification NOT at WSCJTC Range Legal Last Name: Legal First Name: MI: Social Security Number: Date of Birth Other Name(s) Used (If applicable) Home Address Citv State Zip Code Mailing Address (If different from home) City State Zip Code Phone Number **Email Address** Agency City & State: Total Years of Service (Years & Months) Prior Law Enforcement Agency: Last Position Held: Employment End Date: Employment Start Date: A Qualified Retired Law Enforcement Officer requesting LEOSA firearms qualification must meet the following YES NO eligibility requirements. Are you retired or separated in good standing from a service with a public agency as a law enforcement officer for reasons other than mental inability? Prior to your separation, were you authorized by law to engage in or supervise the prevention, detection, investigation, prosecution, or incarceration of any person for any violation of law and had statutory powers of arrest? Before your separation, were you regularly employed as a law enforcement officer for an aggregate of 10 years or more of service, or were you separated from the agency due to a service-connected disability, as determined by such agency, provided that any applicable probation period had been completed prior to the separation? Are you under the influence of alcohol or other intoxicating or hallucinatory drug or substance? Are you prohibited by State Law from possessing a firearm? Are you prohibited by Federal Law from possessing a firearm? I have attached an unexpired front/back copy of my retirement/separation credentials with this application. 18 U.S.C. §926C (d)(2)(A) requires a photographic identification issued by the agency from which the individual separated from service as a law enforcement officer that identifies the person as having been employed as a police officer or law enforcement officer. I have attached a front/back copy of my Washington ID/driver's license which shows I am a resident of State of Washington. **Initials** By initialing, I authorize the Washington State Criminal Justice Training Commission to conduct a background check with any governmental or law enforcement agency, which may include the release of any relevant information, files, or records. I hereby declare and affirm under penalty of perjury that the contents of this application are true and correct to the best of my knowledge, information, and belief. **Printed Name of Applicant** Signature of Applicant **Date** FOR COMMISSION USE ONLY DATE RECEIVED: ☐ APPROVED / ☐ DENIED Firearms Card Mailed: _____ Payment Type: _____ ☐ NDI ☐ WATCH ☐ Acadis Trans No.: _____ Processed by: _____ Amount: \$_____ Reviewed by ___

WSCJTC Form 733 Revised 09/2022

BEFORE SUBMITTING A APPLICATION YOU MUST HAVE A PROFILE IN ACADIS.

Click here if you need to create a profile.

Apart from your signature and initials, all other areas of the application must be typed; <u>handwritten forms will be returned</u>.

When applying for the LEOSA firearms certificate through the WSCJTC, the following documents must be included:

- A front and back copy of your retired ID from your previous Law Enforcement Agency.
- Forms listed below.
 - o Forms:
 - CJTC Form 733 Application Firearm Certificate for LEOSA
 - LEOSA Range Qualification Sheet (2021)

Fees:

As the WSCJTC does not issue refunds; ensure you are qualified and review your application carefully.

- Initial Application:
 - o Completing qualification at the WSCJTC Range, the fee is \$100.
 - Click here to see range schedule.
 - o Completing qualification not at the WSCJTC Range, the fee is \$50.
- Renewal Application:
 - o Completing qualification at the WSCJTC Range, the fee is \$50.
 - Click here to see range schedule.
 - o Completing qualification <u>not at the</u> WSCJTC Range, the fee is \$25.

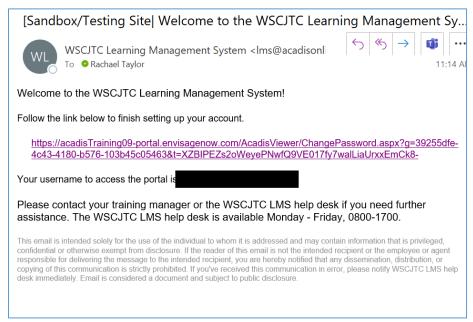
Please note: If an applicant uses a handgun test administrator offsite, they must meet the following:

- o An active law enforcement range master who has an active WSCJTC Handgun Instructor Level I or II instructor status within the last 3 years.
- o Certified instructor from our <u>Instructor Directory</u> (cost may vary).

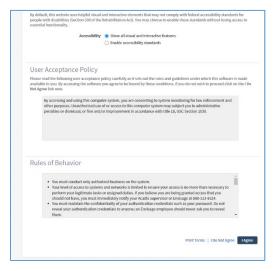
How to Submit a LEOSA Application – See Next Page

Start here if this is your initial application and you have not attended CJTC training in the past.

Once CJTC creates your profile you will receive the following email instructing you to finish setting up your account. Click the link in the email and set up your password.



Then agree to the Terms of Use from Acadis. These are Acadis' terms and CJTC cannot change them.



You will be automatically logged in at this point.

From here you will need to follow the steps for submitting your LEOSA application.

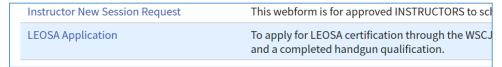
Start here if you already have an Acadis profile.

Log into the Acadis Portal.

Hover over "Links & Webforms" so the drop-down menu will appear. Click "Find & Complete a Webform."

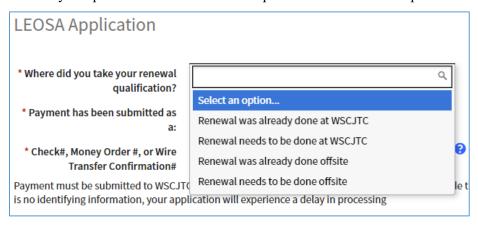


Scroll to the LEOSA Application Webform

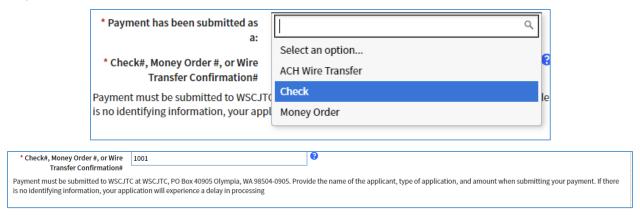


Fill out required fields and submit. Below are key sections of the application.

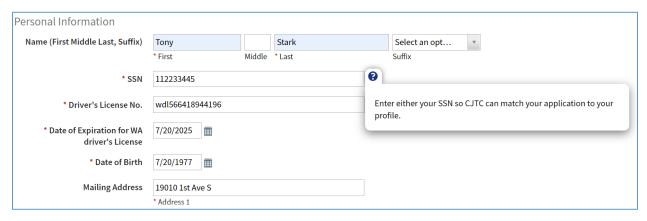
You must tell CJTC how your qualification was/will be completed so we can match up financial records.



Payment must be received before your application can be processed. The LEOSA unit will verify payment with the financial department. Providing payment type and check/money order/confirmation number will ensure that this is done quickly.



Whatever is entered in the SSN field, must match with the profile we have in Acadis, or your application cannot be processed.



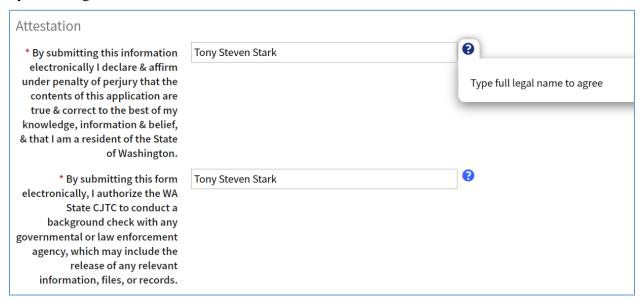
If you have not completed your qualification yet, please upload a blank qualification sheet. If you are planning to qualify at the CTJC range, please write in the desired qualification date on the blank uploaded qualification form. You will submit the completed qualification form later.

Providing the typed name and email of your qualification instructor helps CJTC in case there are questions about your qualification.



Read the attestations carefully.

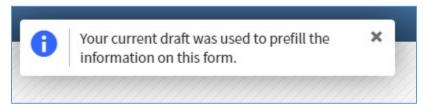
Use your full legal name.



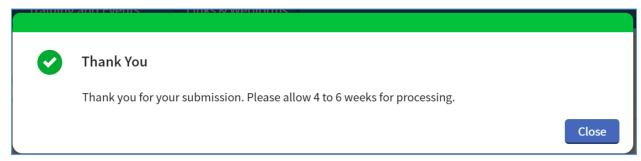
You can choose to submit your Webform application now or finish later depending on your needs.

To restart a partially complete Webform, return to the Webform using the steps above.

The form will be filled in by Acadis automatically.



If an uploaded document has been marked as SSN protected. It will not be saved and will need to be re-uploaded. Once you submit the Webform, a pop-up box will confirm the application was received by CJTC.



A confirmation email will also be sent to the email that we have on file.

